ISSN 1392-3730/eISSN 1822-3605

https://doi.org/10.3846/jcem.2020.12916

2020 Volume 26 Issue 7: 666-689

FACTORS CAUSING REWORK AND THEIR IMPACT ON PROJECTS' PERFORMANCE IN EGYPT

Assim Muwafaq AL-JANABI[©]^{1,2*}, Mohamed Shawky ABDEL-MONEM², Karim Mohamed EL-DASH²

¹Ministry of Planning, Baghdad, Iraq ²Department of Civil Engineering at Shoubra, Benha University, Egypt

Received 16 February 2019; accepted 20 February 2020

Abstract. The Egyptian construction industry suffers from severe delays and cost overruns. Rework is a prime cause of this challenge. Therefore, the objective of this study to identify the root causes of rework for Egyptian construction projects and their impact on the project duration and cost. An extensive literature review has been done to identify the most common factors affecting rework. Hence, eighty-seven factors were identified and categorised into ten groups. Structured interview technique was adopted to get the opinions of 67 Egyptian construct professionals for nineteen different construction projects. Total Importance Index of Rework Impact (T.I.I.R.I%) was used to analyse and rank rework factors. Accordingly, the most critical five rework factors are economic situation for the country, schedule compression, design changes, specifications change, and inadequate feasibility study. Based on the survey results, the project stakeholders should consider the critical rework factors during the planning stage and before the project execution, to eliminate or reduce the occurrence and impact of rework causes and to improve the performance of the projects. This paper provides state of the art for rework causes and their effects on construction projects performance, and it can be beneficial for both practitioners and researchers for future work.

Keywords: construction industry, rework, project, performance, cost, time.

Introduction

The construction industry plays a significant role in national development and is considered one of the most active sectors in the Egyptian economy, accounting for 15% of GDP (Gross Domestic Product) with high investment reaching US\$ 21bn (UKTI Digital, 2016). Egypt's average GDP from construction has been calculated as 23,047.06 EGP Million from the period 2007 to 2018, and reaching the highest amount of 59,846.30 EGP Million recorded in the fourth quarter of 2018, according to statistics from the Ministry of Planning (Trading Economics, 2019). Egypt's construction market recorded a 10% growth in 2017, compared to a global annual growth rate of 5.3% over the past four years (Investigate, 2017). In spite of the importance of this industry in Egypt and its active growth during the last years, this industry is still fraught with many risks, known as 'rework', which no construction project can avoid.

Rework is the process of restoring non-conformance characteristics to an acceptable condition, including the

items still incompatible to the original requirements (Love, 2002b). Aiyetan (2013) defined rework as a process of modifying the product according to the customer or engineer specifications when the product or service provided does not meet the customer's requirements. Rework is known to contribute to waste and value losses in building design and construction (Kakitahi et al., 2013), and it has been considered as one of the key factors responsible for cost and schedule overruns in construction projects (Shibnai & Salah, 2015; Love et al., 2010; Hwang et al., 2009; Aiyetan, 2013; Love & Li, 2000). According to the study by Kakitahi et al. (2016), the impact of rework on project cost and schedule has been calculated to be approximately 4.53% and 8.42%, respectively. Josephson et al. (2002) carried out a case study survey and reported that the cost of rework was 4.4% of the construction value, and the time spent on reworking was 7.1% of the total work time. Also, rework is the main reason for lower prof-

 $This \ article \ was \ originally \ published \ with \ error. \ This \ version \ has \ been \ amended. \ Please \ see \ Corrigendum \ https://doi.org/10.3846/jcem.2021.14331$

^{*}Corresponding author. E-mail: assimmuwafaq@gmail.com

it, claims, and dissatisfaction of the owner and contractor (Eze & Idiake, 2018; Wasfy, 2010).

On the other hand, rework can lead to labour and productivity losses. Thomas and Napolitan (1995) explained that the daily loss in labour productivity could range from 25% to 50% due to the required changes, and attributed the principal reason for these disruptions to the absence of the materials needed to enable the rework to be undertaken. In Egypt, for example, Shibnai and Salah (2015) have mentioned that rework is the main reason for time and cost overrun, and it is considered to be one of the most critical factors that affect labour productivity in Egyptian construction projects (Gerges, 2015).

Many construction professionals acknowledge that rework is a significant factor contributing to the poor performance of construction projects (Love & Edwards, 2004). Therefore, the root causes of rework should be identified before becomes a critical management issues (Hwang et al., 2009; Fayek et al., 2003; Ye et al., 2014). Accordingly, it several research efforts have been expended in this area to identify the causes of rework and their impact on performance of both cost and time of project for different construction sectors and countries (e.g. Hwang et al., 2009; Josephson et al., 2002; Li & Taylor, 2014; Love & Edwards, 2005; Mahamid, 2016; Palaneeswaran, 2006; Love & Li, 2000; Simpeh, 2012; Enshassi et al., 2017; Miri & Khaksefidi, 2015; Kakitahi et al., 2016; Jarkas, 2015). However, rework is still a critical global phenomenon in the construction industry. Love and Smith (2018) stated there had been limited progress made to reduce its occurrence and adverse consequences due to several studies that have identified individual causal factors instead of acknowledging the interdependency and complicated relationships that contribute to rework (Love & Smith, 2018). Besides, Ye et al. (2014) mentioned that little is known about rework causes in developing countries.

Indeed, rework can be mitigated and enhanced by identifying and managing its common root causes. So to achieve this, the research study objectives have been summarised as follows:

- Identify and understand the factors that cause rework in the Egyptian construction industry.
- Measure the impact of rework on the cost and time of construction projects in Egypt.
- Conduct a comparative study of the most critical rework causes in a current study and the results of previous studies or other countries.
- Increase the awareness of the project stakeholders about the risk of rework and devise suitable measures of rework management and reduction.

1. Literature review

1.1. Rework definition

Rework as a verb means to revise or work again (Love & Smith, 2018). In the construction context, a lot of the rework definitions have been promulgated in the litera-

ture. For example, Ashford (1992) defined rework as a process in which an item should conform to the original requirements by the correction or completion, or as a correction for at least or more extra than once due to nonconformance to requirements (McDonald, 2013). On the other hand, the terms of "non-conformance" and "quality failure" have been used to infer to the rework (Abdul-Rahman, 1995; Barber et al., 2000). Likewise, Burati et al. (1992) have named it a "quality deviation" which ultimately refers to 'repair' or 'replacement'.

However, Love et al. (2000) defined rework as an unnecessary effort of re-doing a process or activity which incorrectly completed for the first time. In general, Construction Industry Institute [CII] (2001) described rework as "Activities in a field that must perform more than once, or activities which remove the works that previously installed in the field as part of the project". Besides, Fayek et al. (2003) described it as a total direct cost for re-doing work in the field regardless of what was the initiating source.

Rework is a significant factor that has a negative impact (direct and indirect) on the performance for both of the project or organisation and leads to reduced productivity, lower profits, extra costs and time, and client's dissatisfaction (Love, 2002a, 2002b). Additionally, rework has been defined rework as a waste of the time and cost of doing specific tasks again, which cannot be eliminated but maybe avoid (Oyewobi et al., 2011).

1.2. Rework causes

Rework can mainly result from four primary sources, which are, error, omission, change, and damage during design and construction processes, as concluded by Love and Li (2000, adapted from Burati et al., 1992). Besides, Palaneeswaran (2006) indicated that rework also arises from failures, changes, poor coordination, and poor communication. Many previous studies have been conducted to identify the factors causing rework in the construction industry for different countries. In Australia, for example, Love et al. (2010) examined 42 factors to determine the root causes and consequential costs of rework in civil infrastructure projects, based on the data collected from 115 civil infrastructure projects. The results of their research indicated that the five significant rework causes are ineffective use of information technologies, excessive client involvement in the project, lack of clearly defined working procedures, changes made at the request of the client, and insufficient changes initiated by the contractor to improve quality, which accounted for 25% of the variance in total rework cost. Also, Love et al. (2009) studied divergence or congruence of rework for 260 building and civil engineering projects. They identified 29 causes of the rework. Their findings concluded that the changes directed by the client, site management and subcontractors, and project communication were significant contributors to rework costs.

Based on a survey, Jarkas (2015) identified 36 causes of the rework of building projects in Qatar and grouped

them into four categories related to the client, designer, contractor, and exogenous. According to his findings, he concluded that frequent changes during the construction stage, obscure contractual clauses and specifications, incomplete design details at the tendering stage, errors and omissions in design drawings, and shortage in skilled labour were the five fundamental rework causes.

In Palestine, Enshassi et al. (2017) studied the reasons for the rework construction industry in the Gaza Strip. They concluded that 57 reasons accounted for construction rework and grouped them into seven categories, namely, those related to the contractor, human resource capability, design, external environment, client, materials and equipment supply, and construction process. Their findings indicated that the main rework factors are the attempts of fraud by the contractor, competitive pressure (low contract value), ineffective management, schedule pressure, and the absence of job security. According to another study, Mahamid (2016) identified 43 causes of rework in residential building projects in the West Bank and grouped them into four categories, namely, those related to the client, contractor, consultant, and environment. The results of this study indicated that poor communication of the client with the consultant, the poor communication of the client with the contractor, use of poor quality materials, poor site management, and poor communication of the client with the design consultant are the top five causes and the most severe.

In their study, Ye et al. (2014) conducted a survey to identify the causes of rework in construction projects in China. The survey identified 39 causes of rework that have been categorised into 11 major groups. According to their findings, the lack of clarity of the project management process, poor quality of the construction technology, and the use of poor-quality materials were the most important causes of rework.

Eze et al. (2018a) studied the causes of rework in the construction industry in Nigeria. They identified 47 causes of rework and grouped them into four major categories. Their findings indicate that contractor and design-related causes are the most important categories for rework triggers. According to their study, the most common causes of rework were unclear instructions to workers, shortage of skill, and incomplete and inaccurate information. Beside, Ajayi and Oyeyipo (2015) examined the causes and effects of rework in Nigerian building projects. Accordingly, they concluded that poor communication with the design consultant, the use of poor quality materials, and low-skilled workers are the chief causes of reworks.

Hwang et al. (2014) examined client-related rework in building projects in Singapore based on data collected from 51 construction companies. They identified 7 client-related factors as causes of rework. Their findings concluded that the change of plans or scope by the client is the greatest contributor and impacts the cost, schedule, and quality of performance of the project. As a separate study, Hwang et al. (2016) have evaluated the rework factors in

green building construction projects in Singapore. They concluded that the owner change, design change, design error/omission, and contractor's error/omission were the four most critical factors of rework in green building construction projects.

In India, Raghuram and Nagavinothini (2016) studied the causes and impact of rework in the construction project. They identified 40 causes of rework and grouped them into five categories, which are related to client, design, construction, site, and sub-contractor. According to their findings, the lack of experience and knowledge of the design and construction process, incomplete drawings, errors due to inappropriate construction methods, shortage of skilled labours, and inadequate supervision are the significant causes of the rework.

In Malaysia, Yap et al. (2017) surveyed the impact and causes of rework in building construction projects. They identified 18 causes of rework and grouped them into five categories, namely: 1) project coordination management; 2) technology, machines, and material management; 3) project implementation management; 4) design process management; 5) site workmanship management. Their findings concluded that poor coordination among the design team was the most common cause of rework.

It is worth mentioning that most of the previous studies mainly investigated certain categories of rework causes, and they were for particular sectors, such as the buildings and infrastructures for the different countries. Hence, little is known about the nature of rework causation. So, there has been limited progress made in reducing rework occurrence and containing its adverse consequences. Accordingly, it becomes necessary to determine as possible as the most extensive number of rework causes in various construction sectors, as well as measuring their impact on the cost and time performances for the project.

Based on the 24 previous studies, a total of 87 factors of rework have been identified and listed in the related ten groups, as summarised in Appendix, Table A1. The table shows the number of rework factors studied by each reference, their frequency, and the percentage of each group of all rework causes. Based on this summary, hence, the results indicated that among the most frequent rework factors were incomplete design at the time of the tender, poor communication of client with the contractor/design consultant, insufficient labour skills, the lack of sufficient client knowledge and experience in the design and construction process, and weak of quality considerations by contractor and subcontractor.

1.3. Rework impact on project performance

The rework is a significant factor contributing to poor project performance and requiring the number of design and production management strategies to reduce it (Love et al., 2009). The rework has adverse consequences on project performance, which cause time delays and cost overruns for any project, according to several prior studies (i.e. Dahanayake & Ramachandra, 2016; Yap et al.,

2016; Hwang et al., 2009; Fayek et al., 2004). Additionally, rework causes many claims between the project parties, lower profits, lack of staff's incentives, as well as the design team dissatisfaction, removal of motivation for workers, thus losing future work (Eze & Idiake, 2018).

In general, the rework cost includes both direct and indirect costs. Love (2002b) mentioned that the indirect costs of rework are the costs cannot be allocated to monetary value, which occurs at individual levels, such as (fatigue and stress), and organisation level, such as the (lowing of profits, conflicts, and loss of future work), and project level such as (inactivity and end-users dissatisfaction). Notwithstanding, the indirect costs caused by rework may reach three to six times the direct (actual) costs of the actual work (Love, 2002b). However, direct and indirect costs of rework have been calculated by Love (2002a), as 6.4% and 5.6% of the original contract value, respectively. Actually, direct costs alone often calculate, as accounted for 5% of the total construction costs as appointed by Hwang et al. (2009).

Several studies have revealed the cost of rework in the construction industry; for example, the total cost of rework in infrastructure projects has been estimated to about 10% of the contract value (Love et al., 2010). Mahamid (2016) indicated the average cost of rework in residential projects ranging from 10% to15%. For highway projects, Abdul-Rahman (1995) found that the cost of non-conformance (cost of rework) represented 5% from contract value and which not include material wastage and head office overheads.

Most of the researchers are agreed that the rework leads to the cost overruns and schedule delays, depending on project type and region. In Australia, for example, average cost overrun and schedule delays have been calculated as 12.6% and 20.7% respectively of 116 samples taken from construction projects (Love, 2002a). Additionally, Wasfy (2010) find out that the rework increases in the cost as 2-30% and schedule delay as 10-70% for different work categories, for a residential and commercial project in Saudi Arabia. Also, Abeku et al. (2016) estimated that the rework causes cost overrun by 12.58% and time overrun by 38% for selected one construction project in Nigeria. Accordingly, this research will first identify the main causes of rework for construction projects in Egypt. Rank all factors based on their index value under each category. Then, compare the current study results with other countries' reworks factors.

2. Research method

Currently, no research efforts have been undertaken in Egypt to identify the causes of the rework and their impact on the performance of construction projects. Consequently, this study will utilise the quantitative survey to investigate and evaluate common causes of rework and their impact on project performance, based on opinions of construction experts and practitioners in the Egyptian construction industry.

Literature review

A literature investigation was carried out to identify factors that cause the rework and its impact in the construction industry



Rework Factors selection

- The field interviews with experts were carried out as pre-analysis to modified and removed the similarity of rework factors
- The factors of rework were categorized into ten groups-related distinct



Questionnaire survey

The questionnaire survey was conducted to assess the factors causing the rework and its impact on the cost and time of the project, by using a scale ranging from 1-5



Analysis and results

Some of the statistical methods and indicators have been used to analyse the survey responses of the participants, and rank the factors by using the Total Importance Index of Rework Impact (T.I.I.R.I %)



Comparison with other studies

Comparing the results of this study with other countries' results to identify the frequent rework causes and to recommend corrective actions or mitigation plans to minimise the rework for future projects

Figure 1. The research method

For achieving the objectives of this study, the research methodology is designed to include five consecutive steps, as shown in Figure 1. First, an extensive literature review has been done to determine rework causes and their impact on project performance. A total of 87 factors of rework causes were identified and categorised into ten groups related to client, design, contractor and subcontractor, contract, construction, supervision, material and equipment, site, external, and labour, as indicated in Table 1. Consequently, the initial questionnaire has been developed to be composed of two main parts. The first part is including the demographic information about respondents.

The second part regards the factors that cause construction rework. For each rework factor, the respondents will answer three questions: the first question about the frequency of occurrence of rework factor, the second question about the severity impact of rework factor on project cost, and the third question about the severity impact of rework factor on project duration. A five-point scale was used to categorise the answers for the three questions, which are 1 – very low; 2 – low; 3 – medium; 4 – high; and 5 – very high.

To determine the suitability of the questionnaire to achieve the desired purpose of the study, a pilot survey was conducted to see if the questions are clear, provide an opportunity to improve the questionnaire, demystify it, and omit the redundant factors (Fellows & Liu, 2008; Eze et al., 2018b; Enshassi et al., 2010, 2017). Accordingly, the field survey for five projects was selected, and the face-to-face interviews were conducted with four project managers, five technical office managers, and three consulting office managers, whose experience exceeds 15 years to ben-

efit from their experiences and points view to help review the causes of rework and the format of the questionnaire, which these pre-identified. Furthermore, the final questionnaire was adjusted based on their recommendations. Nineteen projects from different construction sectors in Cairo, all of which suffered from reworking problems, have been selected as a sample size for this study. These projects are ranged from large to mega projects, with contract value from 45 million to 5.25 billion EGP ($\$1 \cong 16.5$ EGP). The average completion rate for these projects was more than 80%. Sixteen out of nineteen were new projects (89.47%), including five residential buildings, three roads, one bridge, one underground metro station, one industry building, one automatic multi-story car parking, one bank, one hospital, and two commercial buildings. The three other projects were renovation projects (10.53%), two hospitals, and one archaeological building, as illustrated in Table 2. The final questionnaire has been distributed to 100 participants representing different types of projects, which are construction professionals, such as consultants, site engineers, site managers, quality engineers, planning engineers, project managers, supervisors, technical office engineers, and technical office managers. A total of 67 questionnaires was received. Although the number of respondents was relatively small, it matches most of the previous studies (e.g. Assaf & Al-Hejji, 2006; Liao & Teo, 2017; Durdyev et al., 2017; Rachid et al., 2019; Gamil & Abdul Rahman, 2020).

The respondents have been classified into four categories depending on the type of organisation, experiences, job position, and projects that belong to them. Figure 2 illustrates the number of participants and years of experience for the surveyed projects. Additionally, Table 3 demonstrates in detail the organisation type, the job position, and projects that they belong to. It is shown that contractors represent 50.7%, consultants, 40.3%, and owners (client), 9%, which is low because, in most cases, consultants represent the clients. Besides, most participant jobs in the survey were consultants, technical office engineers, and project managers, at 34.4%, 14.9%, and 13.4%, respectively.

Table 2. Description of the sample size projects

Project type	No. of project	Contract value (EGP)	Project description
Residential building	5	250 million to 2.20 billion	new
Road and bridge	3	406 million to 5.25 billion	new
Underground metro station	1	2.21 billion	new
Industry building	1	1 billion	new
Automatic multi- storey car parking	1	249 million	new
Bank	1	600 million	new
Hoopital	1	2.35 billion	new
Hospital	2	65 and 500 million	renovation
Commercial building	2	45 and 300 million	new
Hotel	1	120 million	renovation
Archaeological building	1	70 million	renovation
Total	19		

Respondents' ratio for residential projects was 27 out of a total of 67, which represents 40.3% since the current trend in the Egyptian construction industry towards residential projects for both the private and the public sectors.

After data collection is complete, data reliability or relevance was verified by using Cronbach's alpha (α) reliability testing as a measure of internal consistency (Tavakol & Dennick, 2011; Rachid et al., 2019). Statistical Package for the Social Sciences (SPSS V22) program was used to measure the alpha coefficient for the frequency of occurrence of rework factor, the severity impact of rework factor on the project cost, and the severity impact of rework factor on the time for all 87 rework factors, which were $\alpha = 0.981$, 0.976 and 0.980, respectively. This result is more than 0.7 as designated limit value, showing strength in the internal consistency for data (Xin & Rong, 2007; Tavakol & Dennick, 2011; Gamil & Abdul Rahman, 2020).

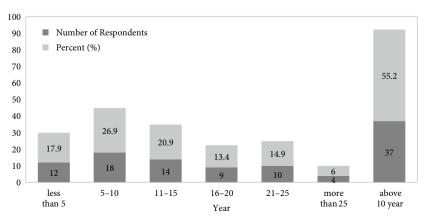


Figure 2. Number of participants and years of experience for the surveyed projects

Table 3. Respondents' statistics summary

Organisation	Number of respondents	Percent (%)
Consultant	27	40.3
Contractor	34	50.7
Owner	6	9.0
Total	67	100.0
Job position	Number of respondents	Percent (%)
Consultant	23	34.3
Implementation engineer	11	16.4
Implementation manager	2	3.0
Monitor quality	2	3.0
Planning engineer	1	1.5
Planning manager	1	1.5
Project manager	9	13.4
Supervisor	2	3.0
Technical office engineer	10	14.9
Technical office manager	6	9.0
Total	67	100.0
Project type	Number of respondents	Percent (%)
Archaeological building	3	4.5
Bank	4	6.0
Commercial building	5	7.5
Hospital	5	7.5
Hotels	1	1.5
Industry building	2	3.0
Parking	2	3.0
Residential building	27	40.3
Road and bridge	14	20.9
Underground metro station	3	4.5
Water station	1	1.5
Total	67	100.0

3. Data analysis

All of 67 respondents' data collected have been analysed by using four major statistical indicators, which are frequency, severity, importance, total importance. These indicators are fundamental to prioritise rework causes for each category and to identify the most critical factors that have high frequency and high impact on both time and cost of the project. The following Eqns from (1) to (4) illustrate the formula of each indicator adopted in this study, as shown.

Frequency Index: is a formula to calculate the frequency of occurrence for rework causes as identified by participants and can be calculated according to Eqn (1) (Assaf & Al-Hejji, 2006; Bekr, 2015):

Frequency Index
$$(F.I)(\%) = \sum a(n/N)*100/5,$$
 (1)

where: a is a constant expressing the weight given to each

response (range from 1 for very low up to 5 very high of the occurrence), n is the frequency of the response, and N is the total number of responses.

Severity Index: is a formula to calculate the severity impact on project cost and project duration according to participants' opinions and can be calculated according to Eqn (2) (Mahamid, 2016; Bekr, 2015; Assaf & Al-Hejji, 2006):

Severity Index
$$(S.I)(\%) = \sum a(n/N)*100/5,$$
 (2)

where: a is a constant expressing the weight given to each response (range from 1 for very low up to 5 very high of the severity), n is the frequency of the response, and N is the total number of responses.

Importance Index of Rework Cost and Time Impact (I.I.R.C.I)/(I.I.R.T.I): can be calculated as a function of both frequency and severity indices. This indicator shows the impact of each rework factor on project cost or project duration, as shown in Eqn (3) (Assaf & Al-Hejji, 2006; Bekr, 2015):

$$(I.I.R.C.I)/(I.I.R.T.I)(\%) = [F.I(\%)*S.I(\%)]/100, (3)$$

where: F.I(%) and S.I(%) represent the frequency and severity indices for the specific rework factor, which were calculated from Eqns (1) and (2).

Total Importance Index of overall Rework Impact (T.I.I.R.I): can be calculated as a function of both importance indices for project cost and time impact and can be calculated as shown in Eqn (4):

$$T.I.I.R.I(\%) = [W_1 * I.I.R.C.I(\%) + W_2 * I.I.R.T.I(\%)]/100,$$
 (4)

where: T.I.I.R.I – Total Importance Index of the overall Rework Impact; I.I.R.C.I – Importance Index of Rework Cost Impact, that was calculated from Eqn (3); I.I.R.T.I – Importance Index of Rework Time Impact, that was calculated from Eqn (3); W_1 , W_2 represent a constant where: $(0 \le W \le 1)$, weighted based on participants' opinion. In this study, W_1 and W_2 have been assumed to be equal: $W_1 = W_2 = 0.5$.

4. Results and discussion

4.1. Client related factors

The client is the most influential party in the decision-making process within the project. Many previous studies (e.g. Mahamid, 2016; Yap et al., 2017; Forcada et al., 2016; Love et al., 2010; Eze et al., 2018a) have found the client to be one of the primary reasons for construction rework. Hence, the frequent variation orders of the client may be accompanied ultimately by a rework occurrence (Enshassi et al., 2010). The cost of rework that only related to client was estimated at 6% among total rework costs in Swedish Construction Industry (Josephson et al., 2002), and amounted 7.1% and 14.73% as others studies conducted by Hwang et al. (2014) in Singapore and Liu et al. (2020) in residential buildings of China, respectively.

Table 4 illustrates the most dominated factors associated with the client, which included 11 factors that cause the rework in the Egyptian construction market. According to survey results, the notable and most influential factors are: the first was "Specifications change by the client" and ranked position 4th of a total of 87 reworks factors with T.I.I.R.I = 44.41%. This result corresponds to the study by Hwang et al. (2014). The change in specifications by the client during the construction phase may want significant adjustments in project planning and procurement activities (Enshassi et al., 2010; Arain & Pheng, 2006). So that should be finalised in the initial phase of a project.

Additionally, "Inadequate or weak feasibility study" was ranked second in this group and came in the 5th position of all rework causes with T.I.I.R.I = 44.28%. Subsequently, the improper feasibility study has a negative impact on construction project performance (Long et al., 2004). The third critical factor was "Change of plan or scope" which ranked in the 6th position with T.I.I.R.I = 43.79%, and this contributes to a negative impact on project cost, schedule, and quality performance according to Hwang et al. (2014). Furthermore, Ye et al. (2014) disclosed that the lack of clear project scope in the early stages during the design or

construction stages would result in frequent modifications and revisions for project functions.

Finally, "Poor communication with the contractor /design consultant" has been ranked at the least influential factor in the client group in Egypt, and ranked as 74th position among all of the rework factors. This ranked, however, does not correspond to other studies for different countries such as Palestine (Mahamid, 2016), Nigeria (Eze et al., 2018a), which have ranked this factor at first positions with the most influence.

4.2. Contractor and subcontractor related factors

Contractor related factors (Ye et al., 2014; Aiyetan, 2013; Eze et al., 2018a; Enshassi et al., 2017) and subcontractor related factors (Ye et al., 2014; Miri & Khaksefidi, 2015; El Hussein, 2014; Love et al., 2004) are important reasons influencing rework in other countries. Furthermore, Liu et al. (2020) mentioned that the contractor and subcontractor are responsible for 20.10% and 10.54% of the total cost of rework in Chinese residential buildings.

This group has a significant impact and including 11 key factors causing rework, as shown in Table 5. According to the expert responses, "Lack of funding and cash flows" was the most critical one in this group and ranked in the 8th position among all rework factors with T.I.I.R.T = 41.54%. This result agrees with the findings of several previous studies (e.g. Aiyetan, 2013; Long et al., 2004; Enshassi et al., 2017) that financial problems of the construction companies or the late payments by the client lead to work pressure and negatively affect the project performance. The second factor was "Inefficient selection of the subcontractor" and ranked as 9th with T.I.I.R.T = 41.21%. This result substantiates the outcomes of Mahamid (2016), Ajayi and Oyeyipo (2015) whose ranked the factor mentioned above as one of the most influencing causes of the rework of construction in Palestine and Nigeria, respectively. Actually, many Egyptian construction projects are suffering from the defects and damage caused

	Tubio il rumang uno cumbos uni	. 1				0	1		
Code	Factors cause the rework	F.I (%)	S.I on cost (%)	S.I on time (%)	I.I.R.C.I (%)	I.I.R.T.I (%)	T.I.I.R.I (%)	Group rank	Overall rank
RF1	Specifications change by the client	63.58	68.36	71.34	43.46	45.36	44.41	1	4
RF2	Inadequate or weak feasibility study	62.99	68.96	71.64	43.43	45.12	44.28	2	5
RF3	Change of plan or scope	62.69	66.87	72.84	41.92	45.66	43.79	3	6
RF4	Weak planning of the project as (construction planning)	61.49	65.37	69.85	40.20	42.95	41.58	4	7
RF5	Weak communication/coordination with endusers	61.79	62.99	67.46	38.92	41.69	40.30	5	12
RF6	Lack of sufficient knowledge and experience for the design and construction process	57.31	61.49	68.36	35.24	39.18	37.21	6	19
RF7	Weak quality management system	59.10	60.30	63.28	35.64	37.40	36.52	7	22
RF8	Insufficient client/owner resources	53.73	58.21	66.27	31.28	35.61	33.44	8	33
RF9	Lack of funding allocated for consultation	50.15	54.93	58.21	27.54	29.19	28.37	9	56
RF10	Lack of client involvement in the project	48.96	52.84	59.40	25.87	29.08	27.47	10	64
RF11	Poor communication with the contractor / design consultant	46.87	50.45	55.52	23.64	26.02	24.83	11	74

Table 4. Ranking the causes and impact of rework factors related to the client group

by subcontractors. Therefore, the construction experts recommended effective criteria for selecting subcontractors, for example, must have previous experience in construction projects to avoid the negative rework. The third factor was "Insufficient skill and defective workmanship of subcontractor" and ranked in the 20th position with T.I.I.R.T = 36.87%. This result confirms many scholars' findings (e.g. Yap et al., 2017; Ajayi & Oyeyipo, 2015; Raghuram & Nagavinothini, 2016; Love & Edwards, 2004; Simpeh, 2012; El Hussein, 2014; Miri & Khaksefidi, 2015; Love et al., 2004, 2010).

4.3. Contract related factors

RF20

RF21

RF22

The rework usually resulted from poor contract management due to ambiguous and unclear scope in the contract documentation. Ye et al. (2014) attributed the main reason for these to unserious handling for contract management process by stakeholders, the absence of independent departments for contract management, and lack of the pro-

Restrictions for some activities and tasks

Failure to protect of the constructed works

Lack of safety considerations in the site

fessional contract management staff for the construction companies and clients. Besides, Hassanein and El Nemr (2008) confirmed that the Egyptian construction sector was suffering from poor documentation management, that assigned mainly to a lack of contract awareness by interested parties.

In this group, eight factors caused rework for construction projects in Egypt, as shown in Table 6. According to survey results, the most influential factor was "Unclear/poor items of contract documentation" and ranked in 34th position among all rework causes with T.I.I.R.I = 33.13%. This result supported by several researchers, such as Ye et al. (2014), Love et al. (2004), and Jarkas (2015). Basically, the ambiguity in the contract documents items leads to misunderstanding and errors of construction activities' implementation, causing claims and the change orders, thus lead to rework. Therefore, the experts recommended proper preparation for the contract documentation and the contract form by a professional team to minimising construction rework.

Code	Factors cause the rework	F.I (%)	S.I on cost (%)	S.I on time (%)	I.I.R.C.I (%)	I.I.R.T.I (%)	T.I.I.R.I (%)	Group rank	Overall rank
RF12	Lack of funding and cash flows	62.69	62.99	69.55	39.48	43.60	41.54	1	8
RF13	Inefficient selection of the subcontractor	61.49	63.58	70.45	39.10	43.32	41.21	2	9
RF14	Insufficient skill and defective workmanship of subcontractor	57.31	62.99	65.67	36.10	37.64	36.87	3	20
RF15	Weak of quality considerations	57.31	57.61	63.28	33.02	36.27	34.64	4	28
RF16	Non-compliance with specifications and standards	54.63	60.00	62.69	32.78	34.24	33.51	5	32
RF17	Poor coordination and communication with consultants, such as designers	53.73	55.82	63.28	29.99	34.00	32.00	6	40
RF18	Insufficient managerial and supervisory skills	53.43	55.52	60.60	29.67	32.38	31.02	7	44
RF19	Poor coordination/communication between contractor and subcontractor	49.85	55.22	60.90	27.53	30.36	28.94	8	54

Table 5. Ranking the rework factors related to the contractor and subcontractor

Table 6. Ranking the causes and impact of rework factors related to the contract

53.73

51.64

49.55

57.91

54.03

52.84

27.11

27.13

23.81

29.21

28.39

25.39

28.16

27.76

24.60

58

61

75

10

11

50.45

52.54

48.06

Code	Factors cause the rework	F.I (%)	S.I on cost (%)	S.I on time (%)	I.I.R.C.I (%)	I.I.R.T.I (%)	T.I.I.R.I (%)	Group rank	Overall rank
RF23	Unclear/poor items of contract documentation	55.22	59.10	60.90	32.64	33.63	33.13	1	34
RF24	Insufficient time required to prepare contract documentation	55.22	54.93	57.91	30.33	31.98	31.16	2	43
RF25	Inexperienced staff to prepare contract documentation	51.05	58.21	57.61	29.71	29.41	29.56	3	52
RF26	Procurement method	49.85	56.12	54.93	27.98	27.38	27.68	4	62
RF27	Insufficient client brief	50.15	51.05	54.33	25.60	27.24	26.42	5	68
RF28	Errors or omissions in the contract documentation	49.55	51.64	53.43	25.59	26.48	26.03	6	71
RF29	Lack of funding by the client to prepare contract documentation	46.57	48.66	53.43	22.66	24.88	23.77	7	78
RF30	Poor implementation of the contract	44.18	53.13	49.55	23.47	21.89	22.68	8	83

4.4. Design related factors

The design is an essential part of any construction project and always maybe have accompanied by many omissions, errors, and changes that causing rework during both the design and construction process. Therefore, most of the scholars have pointed out it as one most significant causes for construction rework (e.g. Love et al., 2004; El Hussein, 2014; Feng & Tommelein, 2009; Enshassi et al., 2017). According to a case study, Josephson et al. (2002) estimated that the rework cost related to the design only as 26% from all rework costs and represents 18.91% also for residential buildings (Liu et al., 2020).

This group includes 13 rework causes in the Egyptian construction industry, as shown in Table 7. According to analysis results, "Design change due to its contradiction with the utilities" has been ranked first in this group and 3rd for overall rework factors, with T.I.I.R.I = 47.83%. Supported this result by Burati et al. (1992) and Chang et al. (2011). The Egyptian construction projects, especially infrastructure projects, are suffering from changes or modifications in the design during the construction phase, due to several problems during the construction phase, such as the existence of underground utilities (water, gas pipes, electricity cables). Therefore, contractors are forced to request a partial modification of the design and schemes, causing delays and increasing costs. Also, the second significant factor was "Design change at the client order or end-user" and ranked 11th with T.I.I.R.I = 40.66%. This result chimes the outcomes of the many studies (e.g. Yap et al. 2017; Eze et al., 2018a; Love et al., 2004). While the third factor was "Incomplete design at the time tender" and ranked as 14th

position with *T.I.I.R.I* = 38.07%. This result conforms with several prior studies (e.g. Enshassi et al., 2017; Mahamid, 2016; Love et al., 2010; Jarkas, 2015). In fundamental, one of the most common problems in the Egyptian construction industry is starting project construction by the contractor with incomplete or preliminary designs, causing severe issues during construction. The lack of complete design before tender stage can be related to the insufficient time of the design preparation, or the client's desire to achieve the project as soon as possible.

4.5. Supervisory related factors

Table 8 listed the six most important factors related to the supervisory group, which causes rework. According to survey results, the notable factors came were, the first was "Improper planning for the project activities" and ranked 13th of all rework causes with T.I.I.R.I = 38.36%. This result supported by Alwi et al. (2001). Based on experts' opinions, it was noted that the adequate planning of the supervisors for both construction activities and job positions would be effectively minimised rework at the field. The second important factor was "Inadequate supervision by design consultant" and ranked position 31st with T.I.I.R.I = 38.36%. Noticeably, the appointing of a design consultant as a supervision consultant in construction projects would be ease correspondence with other consultants and to ensure the correctness, the design schemes, consequently, can be substantially minimised the construction's conflicts (Choudhry, 2016).

While the third factor among supervisory related factors was "Lack of supervisory experiences" and ranked po-

	· ·	1				0 0			
Code	Factors cause the rework	F.I (%)	S.I on cost (%)	S.I on time (%)	I.I.R.C.I (%)	I.I.R.T.I (%)	T.I.I.R.I (%)	Group rank	Overall rank
RF31	Design change due to its contradiction with the utilities	65.67	70.15	75.52	46.07	49.60	47.83	1	3
RF32	Design change at the client order or end- user	60.00	65.37	70.15	39.22	42.09	40.66	2	11
RF33	Incomplete design at the time tender	60.30	61.49	64.78	37.08	39.06	38.07	3	14
RF34	Errors and omission during the design process	55.22	62.69	66.57	34.62	36.76	35.69	4	25
RF35	Design change because of the difficulty of implementation	56.12	61.49	65.08	34.51	36.52	35.51	5	26
RF36	Poor coordination and communication between the design team	54.03	61.19	59.10	33.06	31.93	32.50	6	37
RF37	Unclear of the client's requirements	53.73	57.91	59.40	31.12	31.92	31.52	7	41
RF38	Poor quality practices	52.24	56.72	61.49	29.63	32.12	30.88	8	46
RF39	Insufficient experience of the design consultants	52.84	55.82	59.70	29.49	31.54	30.52	9	48
RF40	Misunderstanding of client/end-user requirements	51.94	55.52	58.51	28.84	30.39	29.61	10	51
RF41	Non-compliance with specifications and standards	48.66	54.03	55.52	26.29	27.02	26.65	11	67
RF42	Pay the low fee for design preparation	46.27	53.73	48.36	24.86	22.37	23.62	12	79
RF43	Lack of using modern technology and	45.97	48.06	51.05	22.09	23.47	22.78	13	82

Table 7. Ranking the causes and impact of rework factors related to the design group

sition 36th with *T.I.I.R.I* = 32.69%. This result is in line with the concluded findings of Alwi et al. (1991), Ajayi and Oyeyipo (2015), and Mahamid (2016). The functions of supervisors are to use the available resources effectively and efficiently, which depends on experiences and quality of supervision (Alwi et al., 2001). Accordingly, the contractors should spend more money, as training costs, to develop supervisory skills. In this regard, it founds that the contractors who have been regularly conducting training programs can reasonably reduce their rework costs that are ranging between 11% to 22% (Alwi et al., 1999).

4.6. Construction-related factors

Most changes and modifications through the project life cycle are occurring during the construction phase, whether due to change requests and non-conformance or defects. Hence, various researchers have nominated construction-related factors as a significant rework causes (e.g. Enshassi et al., 2017; Raghuram & Nagavinothini, 2016; Love et al., 2004; Kakitahi et al., 2016).

This group consists of 11 critical factors of the rework causes, as shown in Table 9, which are ranked according to

their impact, as the experts have named. Hence, the most significant and notable factors are: the first was "Schedule compression" and has ranked in the 2nd position among overall factors with T.I.I.R.T = 51.75%. This result further corroborates the outcomes of Enshassi et al. (2017), Ye et al. (2014), and Jarkas (2015) whose recognised that an unrealistic schedule is a significant rework cause. Besides, Ye et al. (2014) illustrated that any schedule readjustment has an unfavourable impact on project performance and attributed this to poor client process management. The second important factor is "Changes initiated by client/ end-user after work has been undertaken" and ranked in the 10th position with T.I.I.R.T = 41.01%. This result conforms with several studies (i.e. Raghuram & Nagavinothini, 2016; Ye et al., 2014; Jarkas, 2015; Love et al., 2004, 2010). However, the large numbers of Egyptian construction project managers have complained from late entries of change requests submitted by owners or end-users, which they consider a waste of time and cost, arisings the claims, as well as labourers' stress.

"Inadequate pre-construction planning of the project" was the third influential factor and ranked as 24th among all factors with T.I.I.R.T = 36.00%. This result is in line

Code	Factors cause the rework	F.I (%)	S.I on cost (%)	S.I on time (%)	I.I.R.C.I (%)	I.I.R.T.I (%)	T.I.I.R.I (%)	Group rank	Overall rank
		(70)	COSt (70)	tillic (70)	(70)	(70)	(70)	Talik	Tallk
RF44	Improper planning for the project activities	58.81	63.28	67.16	37.21	39.50	38.36	1	13
RF45	Inadequate supervision by design consultant	57.61	55.82	60.90	32.16	35.08	33.62	2	31
RF46	Lack of supervisory experiences	54.63	58.51	61.19	31.96	33.43	32.69	3	36
RF47	Lack of motivational and leadership skills	54.33	54.33	57.61	29.52	31.30	30.41	4	50
RF48	Inadequate supervision	51.64	51.64	57.61	26.67	29.75	28.21	5	57
RF49	Misunderstanding of schemas and designs	49.55	51.94	53.73	25.74	26.62	26.18	6	69

Table 8. Ranking the causes and impact of rework factors related to supervisory

Table 9. Ranking the causes and	l impact of rework factors relate	d to the construction group
---------------------------------	-----------------------------------	-----------------------------

Code	Factors cause the rework	F.I (%)	S.I on cost (%)	S.I on time (%)	I.I.R.C.I (%)	I.I.R.T.I (%)	T.I.I.R.I (%)	Group rank	Overall rank
RF50	Schedule compression	71.94	70.75	73.13	50.89	52.61	51.75	1	2
RF51	Changes initiated by client/end-user after work has been undertaken	61.19	65.08	68.96	39.82	42.20	41.01	2	10
RF52	Inadequate pre-construction planning of the project	57.02	60.00	66.27	34.21	37.78	36.00	3	24
RF53	changes due to inappropriate/difficult the methods of construction in site	55.52	59.70	64.18	33.15	35.63	34.39	4	29
RF54	Repair of damage caused by the subcontractor	54.03	57.91	63.88	31.29	34.51	32.90	5	35
RF55	Changes made at the request by a design consultant for quality improvement	52.24	57.91	64.78	30.25	33.84	32.04	6	39
RF56	Changes made at the request by the contractor to improve quality	53.43	56.72	60.30	30.31	32.22	31.26	7	42
RF57	Change due to omissions or non- conformance to the original design	51.64	56.12	57.91	28.98	29.91	29.44	8	53
RF58	Construction error due to design misunderstanding	47.76	49.25	52.84	23.52	25.24	24.38	9	76
RF59	Lack of use proper and modern construction technology	43.88	48.06	50.75	21.09	22.27	21.68	10	85

with findings by Enshassi et al. (2017). Thus, to ensures the smooth and successful implementation of the project during construction phases, the pre-construction phase should be accurately planned to identify possible project risks before they occur on site. Moreover, Al-Reshaid et al. (2005) demonstrated that the pre-construction planning enables project executors from monitoring and control professionally of the two most important aspects of the success of any construction project, are namely cost and time. Therefore, improper planning of these two vital aspects during the pre-construction phase may cause cost overruns and time.

4.7. Site-related factors

Site-related factors are among significant factors that causing rework (El Hussein, 2014; Love et al., 2004; Simpeh, 2012; Raghuram & Nagavinothini, 2016). This category includes eight factors that cause construction rework in Egypt, as shown in Table 10. According to the analysis results, the critical factors in this group are: "Poor site conditions (e.g. soil problems, water, electricity)" is ranked as

the first crucial factor in this group and ranked as 18th among all rework causes with T.I.I.R.I = 37.27%. This result consistent with two beforehand studies conducted by Mahamid (2016) and Ye et al. (2014). In Egypt, the poor conditions of the worksite (such as soil structure or high underground water level and unknown location for underground unities) represent hidden risks which lead to many changes in the construction method or design and thus increase the project cost and duration.

The second factor is "Lack of client funding for the site investigation" has been ranked 23rd with T.I.I.R.I = 36.46%. This result is corroborating to several prior studies 'findings (e.g. Mahamid, 2016; Eze et al., 2018a; Love et al., 2010). In fact, many of Egyptian construction projects are suffering from a lack of funding by the client/contractor to investigate site conditions in which turn to reduce the rework impact during the construction phase.

4.8. Labours related factors

Table 11 illustrated the major ten rework causes related to the labour group. According to the survey results, the

Code	Factors cause the rework	F.I (%)	S.I on cost (%)	S.I on time (%)	I.I.R.C.I (%)	I.I.R.T.I (%)	T.I.I.R.I (%)	Group rank	Overall rank
RF60	Poor site conditions (e.g., soil problems, water, electricity)	56.12	64.18	68.66	36.02	38.53	37.27	1	18
RF61	Lack of client funding for the site investigation	57.61	59.40	67.16	34.22	38.69	36.46	2	23
RF62	Poor management and resource planning in the site	54.33	54.03	59.70	29.35	32.43	30.89	3	45
RF63	Lack of safety and job security	53.43	50.45	52.24	26.96	27.91	27.43	4	65
RF64	Bad site practices and site status that is overlooked by the contractor	50.15	51.94	52.24	26.05	26.20	26.12	5	70
RF65	Lack of support for site management by the contractor	45.97	47.76	51.94	21.96	23.88	22.92	6	81
RF66	Delay providing the site requirements for the contractor by a client, such as water, electricity	47.16	44.18	49.55	20.84	23.37	22.10	7	84
RF67	Failure/Inaccurate the site's investigations	44.18	47.463	45.97	20.97	20.31	20.64	8	87

Table 10. Ranking the causes and impact of rework factors related to the site

Table 11. Ranking the causes and impact of rework factors related to the labours

Code	Factors cause the rework	F.I (%)	S.I on cost (%)	S.I on time (%)	I.I.R.C.I (%)	I.I.R.T.I (%)	T.I.I.R.I (%)	Group rank	Overall rank
RF68	Shortage of skilled labours required to complete work tasks	60.00	58.81	67.46	35.28	40.48	37.88	1	15
RF69	Poor workmanship	56.72	61.49	67.76	34.88	38.43	36.65	2	21
RF70	Reallocation /turnover of the staff to another site	60.60	54.03	62.99	32.74	38.17	35.45	3	27
RF71	Insufficient training to develop a skill	60.00	54.33	59.40	32.60	35.64	34.12	4	30
RF72	Insufficient skills	55.82	55.82	60.30	31.16	33.66	32.41	5	38
RF73	Lack of incentives and rewards for staff	55.22	52.54	57.91	29.01	31.98	30.50	6	49
RF74	Failure to comply with safety instructions	53.13	52.84	55.22	28.07	29.34	28.71	7	55
RF75	Lack of supervision and planning for work tasks	51.05	51.64	57.61	26.36	29.41	27.88	8	60
RF76	Unclear work instruction	47.16	48.36	53.73	22.81	25.34	24.07	9	77
RF77	Overload/extra work	47.16	46.57	51.34	21.96	24.22	23.09	10	80

top three significant factors are: "Shortage of skilled labours required to complete work tasks" and ranked 15th among the overall rework factors with T.I.I.R.I = 37.88%. This result confirms several previous studies' findings, which ranked that as a significant factor in the first position in this group, such as Mahamid (2016), Jarkas (2015), and Ajayi and Oyeyipo (2015). The second factor was "Poor workmanship" and ranked as 21th with T.I.I.R.I = 36.65%. This result aligns with Jarkas (2015). Nevertheless, this did not come a very compatible with Ajayi and Oyeyipo (2015) who ranked that as a significant factor in the third position. Additionally, the third factor was "Reallocation /turnover of the staff to another site" and ranked as 27th with T.I.I.R.I = 35.45%. This result is similar to other studies by Ajayi and Oyeyipo (2015), Eze et al. (2018a), and Mahamid (2016).

In the Egyptian construction community, there is no construction industry sector free from defects attributed to labours. Indeed, the main reason for that is due to the lack of interest and considerations of the construction companies for this fundamental category in the project, since many contractors involve low-paid workers to maximise their profit, without considering of labours skills, in which turn can negatively affect the performance of construction projects.

4.9. Material and equipment related factors

The material and equipment related-factors are considered as the critical reasons for construction rework in other countries (Fayek et al., 2003; Enshassi et al., 2017; Josephson et al., 2002). In Sweden, for example, the material and equipment have been contributed to about 20% of the total rework cost (Josephson et al., 2002) and 14.81% as another study carried by Fayek et al. (2003) in Canada.

This group is comprised of six rework causes, as shown in Table 12. According to analysis results, the first factor and the most critical one among this group was "Lack of materials in a site when needed" and ranked as 16th from overall rework causes with T.I.I.R.I = 37.60%. This result is supporting the findings of Enshassi et al. (2010), who indicated that the lack of construction materials was a critical factor for many of the variation orders in the Gaza Strip. Thus, it leads to omitting some activities, replacing

acceptance's materials/equipment

materials, and change of construction procedures. While the second important factor was "Inappropriate delivery timing of the materials and equipment by the supplier" and ranked as 47th among all rework causes with T.I.I.R.I = 30.53%. This result corresponds to the study conducted by Enshassi et al. (2017), which ranked the untimely deliveries as 52nd position. Besides, "Use poor quality materials" was the third rework cause in this group and ranked as 59th. This result not consistent with various prior studies, such as Mahamid (2016) in Palestine, Ye et al. (2014) in China, which ranked this factor in the third position as a significant rework cause of construction projects.

4.10. External related factors

Table 13 listed the rank of the four factors related to the external group causing rework in the Egyptian construction industry based on their impacts. According to the survey results, the two most influential factors are: the first was "Country's economic situation (currency exchange, inflation)", and came as the 1st position among all of 87 rework factors with T.I.I.R.I = 68.00%, this attributed to the change in the currency exchange after the decision by the Central Bank of Egypt to float the Egyptian pound against other currencies. Hence, this factor has had a significant impact on the cost and duration of all Egyptian construction projects, which increased the price of materials dramatically, labour wages, equipment rates. Thus, forcing the concerned stakeholders to take several significant changes (for example, change in design, specifications, or Material). Accordingly, these caused major rework activities with an extreme impact on projects' cost and duration. However, this result does not conformity other studies of Enshassi et al. (2017) and Eze et al. (2018a) whose demonstrated that the economic situation as an insignificant factor of rework.

The second influential factor was "Change of laws and government decisions that initiated many changes, such as (design change)" and ranked as 17th amongst all of the rework causes with T.I.I.R.I = 37.40%. Chang et al. (2011) supported this result when explained that the change of laws and government decisions is one reason for design change during construction. However, it did not substantiate by anther studies, such as Ye et al. (2014), who ranked this as an insignificant rework factor in China.

Code	Factors cause the rework	F.I (%)	S.I on cost (%)	S.I on time (%)	I.I.R.C.I (%)	I.I.R.T.I (%)	T.I.I.R.I (%)	Group rank	Overal rank
RF78	Lack of materials in a site when needed	59.70	58.51	67.46	34.93	40.28	37.60	1	16
RF79	Inappropriate delivery timing of the materials and equipment by the supplier	53.13	54.33	60.60	28.87	32.20	30.53	2	47
RF80	Use poor quality materials	50.15	54.33	57.91	27.24	29.04	28.14	3	59
RF81	Use defective/unadvanced equipment	49.25	54.63	57.02	26.91	28.08	27.49	4	63
RF82	Non-conformity to specifications	49.85	52.24	55.52	26.04	27.68	26.86	5	66
RF83	Poor supervision by the contractor for the	50.15	49.25	51.94	24.70	26.05	25.37	6	72

Table 12. Ranking the causes and impact of rework factors related to the materials and equipment

Code	Factors cause the rework	F.I (%)	S.I on cost (%)	S.I on time (%)	I.I.R.C.I (%)	I.I.R.T.I (%)	T.I.I.R.I (%)	Group rank	Overall rank
RF84	Country's economic situation (currency exchange, inflation)	81.19	85.97	85.67	69.80	69.56	69.68	1	1
	Change of laws and government decisions that initiated many changes, such as (design change)	57.61	64.78	65.08	37.32	37.49	37.40	2	17
RF86	Impact of social and cultural factors	51.64	45.97	50.75	23.74	26.21	24.97	3	73
RF87	Natural conditions, such as rain, heat, and cold	45.67	44.78	49.55	20.45	22.63	21.54	4	86

Table 13. Ranking the causes and impact of rework factors related to external

5. Comparison between top rework causes in Egypt and other selected countries

After analysing and ranking the factors of rework according to the Total Importance Index of Rework Impact (*T.I.I.R.I.*%), Figure 3 shows the top fifteen critical factors among 87 factors causing rework, which have the highest impact on the cost and time of the construction projects in Egypt.

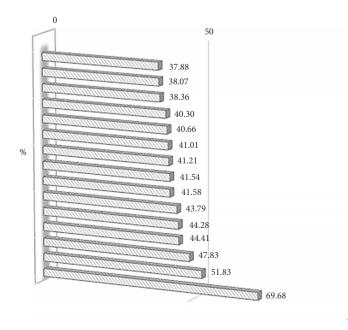
To conduct a comparative study, ten certain studies were selected for seven developing countries: China, Malaysia, Nigeria, Qatar, Palestine, South Africa, India, and UAE. Hence, to be a fair comparison, it became necessary to analyse and rank by rework factors in these areas carefully. Accordingly, the number of rework factors have been calculated along with the rank of each factor and the technique used for this ranking for each mentioned country. Consequently, the countries with similar rework factors were synchronised with the top 15 critical factors of rework in the current study. This was to elicit the ranks of rework factors that match the crucial rework factors in the Egyptian construction industry, as shown in Appendix, Table A2.

Furthermore, a detailed discussion has been conducted to compare the causes of rework; the results would be discussed in the following section.

In Egypt, "Country's economic situation (currency exchange, inflation)" came in 1st place, which was extremely significant, especially after the float of the Egyptian pound at the end of 2016. It has been ranked as a vital factor of rework in India, which ranked 9th. Raghuram and Nagavinothini (2016) demonstrated that Indian construction projects are suffering from design change due to financial reforms. On the contrary, the economic situation ranked as an insignificant factor for China, Malaysia, and Palestine, which reflects relative stability in the currency exchange and prices of building materials in these countries.

Also, "Schedule compression" ranked 2nd, which is also extremely critical. And, it has been ranked 4th as a significant factor for the Palestinian construction industry (Enshassi et al., 2017). This is due to the siege and political conditions in the region. On the other hand, it has also been ranked as an important factor in China and Qatar in 14th and 15th places, respectively.

Based on experts' opinions, it is noted that some factors such as "Design change due to its contradiction with



- 15. Shortage of skilied labours required to complete work tasks
- 14. Incomplete design at the time tender
- 13. Improper planning for the project activities
- 12. Weak communication/coordination with end-users
- 11.Design change at the client order or end-user
- 10. Changes initiated by client/end-user after work has been undertaken
- 9. Inefficient selection of the subcontractor
- 8. Lack of funding and cash flows
- 7. Weak planning of the project as (construction planning)
- 6. Change of plan or scope
- 5. Inadequate or weak feasibility study
- 4. Specifications change by the dient
- $3. \ Design \ change \ due \ to \ its \ contradiction \ with \ the \ utilities$
- 2. Schedule compression
- 1. Country's economic situation (currency exchange, inflation)

Figure 3. The most critical rework factors in Egypt

100

the utilities" (3rd rank), and "Inadequate or weak feasibility study" (5th rank) are the most influential factors of rework in Egypt, despite being of no concern for other selected countries, which ranked them as insignificant. This is attributed to a lack of funding for investigating site conditions, in addition to improper preparation of the feasibility study by the owners, and the lack of specialised consultancy offices to prepare it seriously.

Again, "Specifications change by the client" (4th rank) was an important factor for India, where it ranked in the 9th position, but it was not compatible with Nigeria (Aiyetan, 2013), where it ranked 47th. However, "Change of plan or scope" (6th rank) were ranked at 7th and 12th positions in China and Nigeria (Aiyetan, 2013), respectively, but they were not an adequate factor of rework for a residential building in Palestine (Mahamid, 2016), as they were ranked 17th. Additionally, "Weak planning of the project as (construction planning)" had the 5th rank in Nigeria (Aiyetan, 2013). This is in line with the views of Egyptian construction professionals, who ranked it in the 7th position.

From another side, the "Lack of funding and cash flows" (8th rank) and "Inefficient selection of the subcontractor" (9th rank) were the two most important factors related to the contractor and subcontractor in Egypt. These results correspond to Palestine, where they were ranked at the 15th (Enshassi et al., 2017) and 9th (Mahamid, 2016) positions, respectively. This convergence in results occurs because both countries have the same environment and cultural circumstances for construction projects.

The "Changes initiated by client/end-user after work has been undertaken" issue was a very significant factor in Qatar, where it ranked at the 1st position. Moreover, it was an influential factor of rework in Malaysia and India, where ranked it 9th and 5th, respectively. These results are considered acceptable in Egypt, which ranked it on the 10th. Nevertheless, the "Design change at the client order or end-user" (11th rank) matched with UAE, South Africa, Malaysia, and India, ranking it at 5th, 5th, 9th, and 14th, respectively. On the contrary, it was not a significant factor for Nigeria (Eze et al., 2018a), which came at 24th rank.

Among others, it was noted that the factors form that worry the construction makers in Egypt are "Weak communication/coordination with end-users" (12th rank), and it constituted 8.10% of the total cost of rework (Liu et al., 2020). This is in line with Malaysia, which ranked it on the 15th, and it was not an influential factor for China at 30th rank. "Improper planning for the project activities" was a significant factor of rework in Egypt as it ranked 13th, but this did not correspond with Qatar, where it ranked 24th. In the same way, the "incomplete design at the time tender" (14th rank) was a decisive factor in Qatar, where it ranked 3rd, and India, UAE, and South Africa at 6th rank. Also, it ranked 11th in both Palestine (Mahamid, 2016) and Nigeria (Eze et al., 2018a) and 12th in Malaysia. However, this was not disturbing for Palestine (Enshassi et al., 2017) and Nigeria (Aiyetan, 2013), where it ranked 17th and 48th, respectively.

Finally, "Shortage of skilled labours required to complete work tasks" has been ranked 15th, which is somewhat close to Palestine (Mahamid, 2016) and Nigeria (Eze et al., 2018a) that ranked it at 18th and 26th, respectively. On the other hand, this result is different from other countries such as UAE, India, and South Africa, where it was a critical factor in the 3rd position and ranked 5th for the Qatar projects. This may be attributed to the lack of skilled foreign labourers in these countries.

6. Comparison of the rework groups rank with previous studies

This section summarizes the rank of the ten rework categories in Egypt according to the average *T.I.I.R.I*(%) and their percentages, as shown in Table 14. Besides comparing them with the results of 24 previous studies, as illustrated in Figure 4, which shows the contribution rates for the rework factors groups based on their frequencies in the 24 research studies. Hence, the five most influential groups in the Egyptian construction industry are discussed to compare their rank with corresponding groups of the previous studies, as follows.

Table 14. The rank of each rework group

Groups	Average T.I.I.R.I (%)	Percentage	Rank
External related factors	38.40	11.94%	1
Client related factors	36.56	11.37%	2
Construction related factors	33.49	10.42%	3
Design related factors	32.76	10.19%	4
Contractor and Subcontractor related factors	32.75	10.19%	4
Supervisory related factors	31.58	9.82%	5
Labour related factors	31.08	9.67%	6
Material and Equipment related factors	29.33	9.12%	7
Site related factors	27.98	8.70%	8
Contract related factors	27.55	8.57%	9

The external related factors have been ranked as the first significant group with the average T.I.I.R.I = 38.40% and accounting for 11.94% among all rework groups. This result does not agree with the previous studies, which ranked it ninth, as accounting for 6.07% among all of the rework groups. The main reason for the fact occupies of the external related factors for this advanced rank is due to the economic changes over the last three years which negatively affected the performance of the Egyptian construction projects, such as the high prices of building materials. The second most influential group was client-related factors that require clients in Egypt to consider these factors to minimise their occurrence and impact and thus improve project performance. This result is in line with previous studies, which ranked it third, as accounting for 12.71% of the total rework groups.

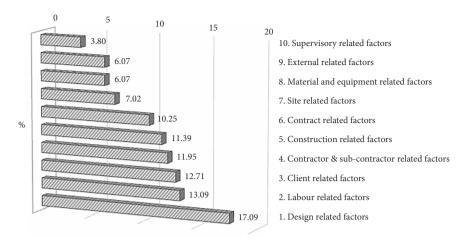


Figure 4. Percentages of rework factors groups in 24 previous studies

Also, the construction-related factors have been ranked as an influential group at third. This result matches with previous studies, which ranked it at fifth, representing 12.39% of total rework groups. Therefore, all stakeholders involved in the project should adequately plan the construction process, for example, developing a realistic schedule for project implementation. However, the fourth significant group is the design-related factors, which appeared concern source to the prior researchers, where they were ranked first and representing for 17.65% of all rework groups. This result indicates a lack of interest in the design process by the concerned parties involved in Egyptian construction projects.

At last, the fifth significant group was the contractor and subcontractor related factors, where it ranked as fourth. This finding is consistent with previous studies, which ranked it also fourth and accounting for 11.95% of the total rework groups. Hence, this category requires more attention by the owners, for example, the qualified contractors with considerable experience should be selected according to project type and complexity, which has a significant impact on the success of the project and minimising the rework.

Conclusions and recommendations

The study stated objectives are to identify the key causes of rework and measure the extent of their impact on the time and cost of Egyptian construction projects, as well as knowing the current results position against previous studies in other countries. Hence, to achieve the desired purpose of this paper, an extensive review of 24 prior studies was conducted to uncover ambiguity about the nature of rework causal. Accordingly, a total of 87 the rework causes have been identified and categorised them into ten groups related to, client, contractors and subcontractor, contract, design, supervisory, site, construction, material and equipment, labours, and external. Later, a questionnaire survey was conducted of 67 construction professionals in Cairo City to provide their opinions and perceptions regarding the importance of rework factors by completing

their responses to the interview questionnaire. The results indicated that all of the participants are agreed that country's economic situation (currency exchange, inflation), schedule compression, design change due to its contradiction with the utilities, specifications change by the client, and inadequate or weak feasibility study are top five causes for rework in Egypt, which have the greatest impacts on projects performance. Therefore, those rework factors require more attention by both of the government agencies and the private sector. These results are justified in Egypt, based on surveyed experts' opinion whose attributed this, for example to the lack of analytical studies of the building market and the prices of construction materials that are updated continuously, and which will reduce the change orders of the construction projects tremendously. Additionally, a failure to take into account the site conditions before preparation the design schemes, which is due to insufficient prior site verification by the designer. Notwithstanding, according to 24 previous studies, the five most frequent of rework factors were the incomplete design at the time of the tender, poor communication of client with the contractor/design consultant, insufficient labour skills, the lack of sufficient client knowledge and experience in the design and construction process, and weak of quality considerations by contractor and subcontractor, which not matches the top five critical factors in Egypt.

On the other hand, the survey results indicated that the most dominant rework groups, which are those related to, external, client, construction, design, and contractor and subcontractor, respectively. The rank of these groups corresponds to the twenty-four previous studies rank, except for the external-related factors due to specified economic reasons.

In fact, the causes of rework in the construction industry are different from country to others, depending on economic and cultural conditions and the extent development of this industry. To demonstrated this, a comparative study was conducted to match the fifteen most important factors causing rework in Egypt with other developing countries which are China, Malaysia, Qatar, Palestine, South Africa, India, UAE, and Nigeria. The comparison

results indicated that the main factors causing rework in Egypt have not agreed with those of countries regardabove, except for some individual cases.

In conclusion, the results of the current study can be considered valuable for international academics and researchers as it identified the largest number of rework causes, as well as it provides adequate knowledge about the common causes of rework and its impact in the Egyptian construction industry. Hence, the authors recommend the following measures to reduce the effects of rework and to improve projects performance in Egypt, which are:

- Both client and contractor must prepare a risk management plan of their own to avoid or reduce rework such as a risk of the currency exchange and inflation.
- Develop a new and appropriate approach for effective communication between project partner; client, consultant, contractor, and end-users to minimise changes that are requested during the project implementation.
- Involve professional coordinators to coordinate all work design panels, and coordinate the other requirements with external parties, which contributes to reducing the conflict as well as rework.
- Clients should prepare a meaningful and useful feasibility study, proper project planning, and solving the financial obligations of the contractor just in time.
- The initial investigations and tests of the site must be done at an early stage, to identify all obstacles, such as the utilities, soil problems to avoid future design and construction problems.
- The contractor shall establish a quality control system, to control the materials acceptance and construction work, which should be reviewed by the project's consultant as quality assurance, to avoid rework.
- The subcontractors should be selected according to an effective method based on their efficiency and skills basis.

References

Abdul-Rahman, H. (1995). The cost of non-conformance during a highway project: a case study. *Construction Management and Economics*, 13(1), 23–32.

https://doi.org/10.1080/01446199500000004

- Abeku, D. M., Ogunbode, E. B., Salihu, C., Maxwell, S. S., & Kure, M. A. (2016). Projects management and the effect of rework on construction works: A case of selected projects in Abuja Metropolis, Nigeria. *International Journal of Finance and Management in Practice*, 4(1), 329–349.
- Aiyetan, A. O. (2013). Causes of rework on building construction projects in Nigeria. https://hdl.handle.net/10520/EJC150372
- Ajayi, O., & Oyeyipo, O. (2015). Effect of rework on project performance in building project in Nigeria. *International Journal* of Engineering Research & Technology, 4(2), 294–300.
- Al-Reshaid, K., Kartam, N., Tewari, N., & Al-Bader, H. (2005). A project control process in pre-construction phases: Focus on effective methodology. *Engineering, Construction and Architectural Management*, 12(4), 351–372.

https://doi.org/10.1108/09699980510608811

- Alwi, S., Hampson, K. D., & Mohamed, S. A. (1999). Investigation into the relationship between rework and site supervision in high rise building construction in Indonesia. In *Proceedings of the International Conference on Construction Process Re-engineering* '99 (pp. 189–195). Sydney, Australia.
- Alwi, S., Keith, H., & Sherif, M. (2001). Effect of quality supervision on rework in the Indonesian context. *Asia Pacific Building and Construction Management Journal*, 6, 2–6.
- Arain, F. M., & Pheng, L. S. (2006). Developers' views of potential causes of variation orders for institutional buildings in Singapore. *Architectural Science Review*, 49(1), 59–74. https://doi.org/10.3763/asre.2006.4908
- Ashford, J. L. (1992). The management of quality in construction. E and F Spon.
- Assaf, S. A., & Al-Hejji, S. (2006). Causes of delay in large construction projects. *International Journal of Project Management*, 24(4), 349–357.

https://doi.org/10.1016/j.ijproman.2005.11.010

- Barber, P., Graves, A., Hall, M., Sheath, D., & Tomkins, C. (2000). Quality failure costs in civil engineering projects. *International Journal of Quality & Reliability Management*, 17(4/5), 479–492. https://doi.org/10.1108/02656710010298544
- Bekr, G. A. (2015). Causes of delay in public construction projects in Iraq. *Jordan Journal of Civil Engineering*, 9(2), 149–162.
- Burati Jr, J. L., Farrington, J. J., & Ledbetter, W. B. (1992). Causes of quality deviations in design and construction. *Journal of Construction Engineering and Management*, 118(1), 34–49. https://doi.org/10.1061/(ASCE)0733-9364(1992)118:1(34)
- Chang, A. T., Shih, J. S., & Choo, Y. S. (2011). Reasons and costs for design change during production. *Journal of Engineering Design*, 22(4), 275–289. https://doi.org/10.1080/09544820903425218
- Choudhry, R. M. (2016). Appointing the design consultant as supervision consultant on construction projects. *Journal of Legal Affairs and Dispute Resolution in Engineering and Construction*, 8(4), 04516005.
- https://doi.org/10.1061/(ASCE)LA.1943-4170.0000195 Construction Industry Institute (CII). (2001). *The field rework index: Early warning for field rework and cost growth* (RS 153-1, May). The University of Texas at Austin, Austin, Texas.
- Dahanayake, B. M. Y., & Ramachandra, T. (2016). Assessment on defects occurrence and rework costs in housing construction sector in Sri Lanka. http://dl.lib.mrt.ac.lk/handle/123/11715
- Danso, H. (2014). Poor workmanship and lack of plant/equipment problems in the construction industry in Kumasi, Ghana. *International Journal of Management Research*, 2(3), 60–70.
- Durdyev, S., Omarov, M., & Ismail, S. (2017). Causes of delay in residential construction projects in Cambodia. *Cogent Engineering*, 4(1), 1291117. https://doi.org/10.1080/23311916.2017.1291117
- El Hussein, K. (2014). *Management of change-induced rework in a construction project* [Doctoral dissertation]. The British University in Dubai (BUiD).
 - http://bspace.buid.ac.ae/handle/1234/770
- Enshassi, A., Arain, F., & Al-Raee, S. (2010). Causes of variation orders in construction projects in the Gaza Strip. *Journal of Civil Engineering and Management*, *16*(4), 540–551. https://doi.org/10.3846/jcem.2010.60
- Enshassi, A., Sundermeier, M., & Zeiter, M. A. (2017). Factors contributing to rework and their impact on construction projects performance. http://hdl.handle.net/20.500.12358/26569

- Eze, E. C., & Idiake, J. E. (2018). Impact of rework on building project and organisation performance: A view of construction professionals in Nigeria. *International Journal of Sustainable Construction Engineering and Technology*, 9(1), 29–43. https://doi.org/10.30880/ijscet.2018.09.01.003
- Eze, E. C., Idiake, J. E., & Ganiyu, B. O. (2018a). Rework risks triggers in the Nigerian construction industry: a view of built environment professionals. *Independent Journal of Manage*ment and Production, 9(2), 448–472. https://doi.org/10.14807/ijmp.v9i2.729
- Eze, E. C., Idiake, J. E., & Ganiyu, B. O. (2018b). Analysis of rework risk triggers in the Nigerian construction industry. Organization, Technology and Management in Construction, 10(1), 1778–1793. https://doi.org/10.2478/otmcj-2018-0008
- Fayek, A. R., Dissanayake, M., & Campero, O. (2003). Measuring and classifying construction field rework: A pilot study (Research Report). Department of Civil and Environmental Engineering, University of Alberta.
- Fayek, A. R., Dissanayake, M., & Campero, O. (2004). Developing a standard methodology for measuring and classifying construction field rework. *Canadian Journal of Civil Engineering*, 31(6), 1077–1089. https://doi.org/10.1139/l04-068
- Fellows, R. R., & Liu, A. (2008). Research methods for construction (3rd ed.). Wiley-Blackwell Science.
- Feng, P. P., & Tommelein, I. D. (2009). Causes of rework in California hospital design and permitting: Augmenting an existing taxonomy. In *Annual Conference of the International* Group for Lean Construction (pp. 407–416).
- Forcada, N., Alvarez, A. P., Love, P. E., & Edwards, D. J. (2016). Rework in urban renewal projects in Colombia. *Journal of Infrastructure Systems*, 23(2), 04016034.
 - https://doi.org/10.1061/(ASCE)IS.1943-555X.0000332
- Gamil, Y., & Abdul Rahman, I. (2020). Assessment of critical factors contributing to construction failure in Yemen. *International Journal of Construction Management*, 20(5), 429–436. https://doi.org/10.1080/15623599.2018.1484866
- Gerges, M. (2015). Investigation into the labour factors affecting project performance within the Egyptian construction industry [Unpublished thesis]. Coventry University, Coventry.
- Hassanein, A. A. G., & El Nemr, W. (2008). Claims management in the Egyptian industrial construction sector: A contractor's perspective. *Engineering*, Construction and Architectural Management, 15(3), 246–259.
 - https://doi.org/10.1108/09699980810867406
- Hwang, B. G., Shan, M., & Tan, E. K. (2016). Investigating reworks in green building construction projects: Magnitude, influential factors, and solutions. *International Journal of Environmental Research*, 10(4), 499–510.
- Hwang, B. G., Thomas, S. R., Haas, C. T., & Caldas, C. H. (2009). Measuring the impact of rework on construction cost performance. *Journal of Construction Engineering and Management*, 135(3), 187–198.
 - https://doi.org/10.1061/(ASCE)0733-9364(2009)135:3(187)
- Hwang, B. G., Zhao, X., & Goh, K. J. (2014). Investigating the client-related rework in building projects: The case of Singapore. *International Journal of Project Management*, 32(4), 698–708. https://doi.org/10.1016/j.ijproman.2013.08.009
- Investigate. (2017). Egypt sees construction boom with USD 348 bn active projects. http://invest-gate.me/news/egypt-sees-construction-boom-with-usd-348-bn-active-projects/
- Jarkas, A. M. (2015). Rework in building construction: principle culprits and underlying causes. *International Journal of Forensic Engineering*, *2*(4), 265–285.
 - https://doi.org/10.1504/IJFE.2015.075267

- Josephson, P. E., Larsson, B., & Li, H. (2002). Illustrative benchmarking rework and rework costs in Swedish construction industry. *Journal of Management in Engineering*, *18*(2), 76–83. https://doi.org/10.1061/(ASCE)0742-597X(2002)18:2(76)
- Kakitahi, J. M., Alinaitwe, H. M., Landin, A., & Mone, S. J. (2016). Impact of construction-related rework on selected Ugandan public projects. *Journal of Engineering*, *Design and Technology*, 14(2), 238–251. https://doi.org/10.1108/JEDT-02-2014-0006
- Kakitahi, J. M., Landin, A., & Alinaitwe, H. M. (2013). An exploratory study of rework causality in Uganda. *Construction Innovation*, 13(3), 266–280. https://doi.org/10.1108/CI-Nov-2011-0051
- Li, Y., & Taylor, T. R. (2014). Modeling the impact of design rework on transportation infrastructure construction project performance. *Journal of Construction Engineering and Management*, 140(9), 04014044. https://doi.org/10.1061/(ASCE)CO.1943-7862.0000878
- Liao, L., & Teo, E. A. L. (2017). Critical success factors for enhancing the building information modelling implementation in building projects in Singapore. *Journal of Civil Engineering and Management*, 23(8), 1029–1044. https://doi.org/10.3846/13923730.2017.1374300
- Liu, Q., Ye, G., Feng, Y., Wang, C., & Peng, Y. (2020). Case-based insights into rework costs of residential building projects in China. *International Journal of Construction Management*, 20(4), 347–355.
- https://doi.org/10.1080/15623599.2018.1484856
 Long, N. D., Ogunlana, S., Quang, T., & Lam, K. C. (2004). Large construction projects in developing countries: a case study from Vietnam. *International Journal of Project Management*,

https://doi.org/10.1016/j.ijproman.2004.03.004

22(7), 553-561.

- Love, P. E. D. (2002a). Influence of project type and procurement method on rework costs in building construction projects. *Journal of Construction Engineering and Management*, 128(1), 18–29.
 - https://doi.org/10.1061/(ASCE)0733-9364(2002)128:1(18)
- Love, P. E. D. (2002b). Auditing the indirect consequences of rework in construction: a case based approach. *Managerial Auditing Journal*, 17(3), 138–146. https://doi.org/10.1108/02686900210419921
- Love, P. E. D., & Edwards, D. J. (2004). Forensic project management: The underlying causes of rework in construction projects. *Civil Engineering and Environmental Systems*, 21(3), 207–228. https://doi.org/10.1080/10286600412331295955
- Love, P. E. D., & Edwards, D. J. (2005). Calculating total rework costs in Australian construction projects. *Civil Engineering* and Environmental Systems, 22(1), 11–27. https://doi.org/10.1080/10286600500049904
- Love, P. E. D., & Li, H. (2000). Quantifying the causes and costs of rework in construction. *Construction Management and Economics*, 18(4), 479–490.
 - https://doi.org/10.1080/01446190050024897
- Love, P. E. D., & Smith, J. (2018). Unpacking the ambiguity of rework in construction: making sense of the literature. *Civil Engineering and Environmental Systems*, 35(1-4), 180-203. https://doi.org/10.1080/10286608.2019.1577396
- Love, P. E. D., Edwards, D. J., Smith, J., & Walker, D. H. (2009). Divergence or congruence? A path model of rework for building and civil engineering projects. *Journal of Performance of Constructed Facilities*, 23(6), 480–488.
 - https://doi.org/10.1061/(ASCE)CF.1943-5509.0000054

- Love, P. E. D., Edwards, D. J., Watson, H., & Davis, P. (2010). Rework in civil infrastructure projects: determination of cost predictors. *Journal of Construction Engineering and Manage*ment, 136(3), 275–282.
 - https://doi.org/10.1061/(ASCE)CO.1943-7862.0000136
- Love, P. E. D., Irani, Z., & Edwards, D. J. (2004). A rework reduction model for construction projects. *IEEE Transactions on Engineering Management*, 51(4), 426–440. https://doi.org/10.1109/TEM.2004.835092
- Love, P. E., Mandal, P., Smith, J., & Li, H. (2000). Modelling the dynamics of design error induced rework in construction. *Construction Management and Economics*, 18(5), 567– 574. https://doi.org/10.1080/014461900407374
- Mahamid, I. (2016). Analysis of rework in residential building projects in Palestine. *Jordan Journal of Civil Engineering*, 159, 197–208. https://doi.org/10.14525/JJCE.10.1.3536
- Mastenbroek, Y. C. (2010). Reducing rework costs in construction projects [Bachelor's thesis]. University of Twente. http://purl.utwente.nl/essays/59691
- McDonald, R. (2013). Root causes and consequential cost of rework – XL Catlin. North America Construction.
- Miri, M., & Khaksefidi, M. (2015). Cost management in construction projects: Rework and its effects. *Mediterranean Journal of Social Sciences*, 6(6 S6), 209–215. https://doi.org/10.5901/mjss.2015.v6n6s6p209
- Oyewobi, L. O., Ibironke, O. T., Ganiyu, B. O., & Ola-Awo, A. W. (2011). Evaluating rework cost-A study of selected building projects in Niger State, Nigeria. *Journal of Geography and Regional Planning*, 4(3), 147–151. https://doi.org/10.5539/jsd.v4n4p175
- Palaneeswaran, E. (2006). Reducing rework to enhance project performance levels. In *Proceedings of the One Day Seminar on Recent Developments in Project Management in Hong Kong.* http://www.civil.hku.hk/cicid/3_events/48/papers/5.pdf
- Rachid, Z., Toufik, B., & Mohammed, B. (2019). Causes of schedule delays in construction projects in Algeria. *International Journal of Construction Management*, 19(5), 371–381. https://doi.org/10.1080/15623599.2018.1435234
- Raghuram, S., & Nagavinothini, R. (2016). *Investigation on the causes and adverse effects of reworks in construction projects and developing a rework reduction model to mitigate time and cost.* https://www.semanticscholar.org/paper/Investigation-on-the-Causes-and-Adverse-Effects-of-Raghuram-Nagavinothini/e6e4976f5038bd878b9769c82c951123037e016b
- Shibnai, A., & Salah, K. (2015). *Time and cost overrun in construction projects in Egypt.* https://www.academia.edu/36106334/Time_and_Cost_Overrun_in_Construction_Projects_in_Egypt
- Simpeh, E. K. (2012). An analysis of the causes and impact of rework in construction projects [Doctoral dissertation]. Cape Peninsula University of Technology. http://hdl.handle.net/20.500.11838/1046
- Tavakol, M., & Dennick, R. (2011). Making sense of Cronbach's alpha. *International Journal of Medical Education*, 2, 53–55. https://doi.org/10.5116/ijme.4dfb.8dfd
- Thomas, H. R., & Napolitan, C. L. (1995). Quantitative effects of construction changes on labor productivity. *Journal of Construction Engineering and Management*, 121(3), 290–296. https://doi.org/10.1061/(ASCE)0733-9364(1995)121:3(290)

- Trading Economics. (2019). *Egypt GDP from construction*. https://tradingeconomics.com/egypt/gdp-from-construction
- UKTI Digital. (2016). Construction sector in Egypt. https://opentoexport.com/article/construction-sector-in-egypt-1/
- Wasfy, M. A. F. (2010). Severity and impact of rework, a case study of a residential commercial tower project in the Eastern Province-KSA. King Fahd University.
- Xin, L., & Rong, W. (2007). Survey research on relationship among service failures, service recovery and customer satisfaction. In 2007 International Conference on Management Science and Engineering (pp. 1121–1126). IEEE. https://doi.org/10.1109/ICMSE.2007.4421996
- Yap, J. B. H., Abdul-Rahman, H., & Wang, C. (2016). A conceptual framework for managing design changes in building construction. In *The 4th International Building Control Conference 2016 (IBCC 2016)*, 66, 00021. EDP Sciences. https://doi.org/10.1051/matecconf/20166600021
- Yap, J. B. H., Low, P. L., & Wang, C. (2017). Rework in Malaysian building construction: Impacts, causes and potential solutions. *Journal of Engineering, Design and Technology*, 15(5), 591–618. https://doi.org/10.1108/JEDT-01-2017-0002
- Ye, G., Jin, Z., Xia, B., & Skitmore, M. (2014). Analyzing causes for reworks in construction projects in China. *Journal of Management in Engineering*, 31(6), 04014097.
 - https://doi.org/10.1061/(ASCE)ME.1943-5479.0000347

APPENDIX

Table A1. Identification of rework causes from previous studies of different countries

9	6						12	2.71%											1	1.95%					
	Frequency		4	1	6	1	3	13	2	4	9	10	14	$\Sigma = 67$	3	2	6	13	10	3	3	5	2	3	10
	24												>						>						
	23							<u> </u>				>	>					>	>					>	_
	22							>				>	>					>	>					>	<u> </u>
	21				^																				
	20		>		^			^		>			>							>					
	19							^					>						>	>	>				
	18				1			^			>	>	>				>	^							^
	17																								
	16		>		^					>															
	15																								
Se	14				>			>			>	>	>				>	>							>
References	13																								
Refe	12							>			>	>					>					>	>		
	11							>			>	>	>	tors			>	>	>						>
	10							>			>	>	>	d fac			>	>	>			>			^
	6	ırs		>	>				>	>			>	Sub-contractor related factors	`							>			
		facto	_					<u> </u>			>			tor 1	`			`	>					,	
	7	ated	>		>	>			>	>			>	ntra	>			`>					>	>	
	9	Client related factors					>							op-qı			>	`>							
	4 5	Clie	>				>	_				>		8			>	>	>			>			/
	3				<u> </u>		*					>	>	Contractor		>	>	_	>		>	*			<i>></i>
	7						>						`	ontra			>	>			>	>			
	1				^			>				>	>	C		>		>	>	>	Ė				`
0 - France G	Kework Causes		Specifications change by the client	Inadequate or weak feasibility study	Change of plan or scope	Weak planning of the project as (construction planning)	Weak communication/coordination with end-users	Lack of sufficient knowledge and experience for the design and construction process	Weak quality management system	Insufficient client/owner resources	Lack of funding allocated for consultation	Lack of client involvement in the project	Poor communication with the contractor / design consultant		Lack of funding and cash flows	Inefficient selection of the subcontractor	Insufficient skill and defective workmanship of subcontractor	Weak of quality considerations	Non-compliance with specifications and standards	Poor coordination and communication with consultants, such as designers	Insufficient managerial and supervisory skills	Poor coordination/communication between contractor and subcontractor	Restrictions for some activities and tasks	Lack of safety considerations in the site	Failure to protect of the constructed works
40	Code		RF1	RF2	RF3	RF4	RF5	RF6	RF7	RF8	RF9	RF10	RF11		RF12	RF13	RF14	RF15	RF16	RF17	RF18	RF19	RF20	RF21	RF22

Continue of Table A1

	%				1	0.25	5%										17	7.65	%					
		+																						
	Frequency	$\Sigma = 63$	7	10	8	5	11	&	6		$\Sigma = 54$	2	12	14	10	9	8	3	6	9	2	3	10	∞
	24												>	>	>	>	>							
	23	-		>			>	>	`				>	>					>	_			`	>
	22	-		>			>	>	>				>	>					>	>			^	>
	21											>	>		>	>								
	20		>			>									>									
	19		>	>			>							>	>							^	>	>
	18			>	>		>	>	>				>	>			>		>				>	
	17	1																						
	16																							
	15											>	>		>			>	>	^			^	
	14		>	>			>	>	^				>	>			^		^					>
References	13																							
Pefer	12						^										^		^				^	>
	Ė			>				>	>				>	>										
	10	ctors		>			>	>	>				>	>					>				`	>
	6	d fa	>			>					ွှ		>			>			>	>				
	∞	Contract management-related factors	>			>	>				Design related factors			>	>					>			>	
	7	lent-				>	>				ted f			>	>			>			>	>		>
	9	agen		>	>			>			rela										>		^	
	5	_ man							>		esigr		>	>	>	>								
	4	ract	>						>	>					>	>	>							
	3	Cont	>	>			>							>			>							>
	2					>	>	>	>				>	>			>	>	>					
				>	>						1			>	>	>	^			^		^	>	
	Rework Causes		Unclear/poor items of contract documentation	Insufficient time required to prepare contract documentation	Inexperienced staff to prepare contract documentation	Procurement method	Insufficient client brief	Errors or omissions in the contract documentation	Lack of funding by the client to prepare contract documentation	Poor implementation of the contract		Design change due to its contradiction with the utilities	Design change at the client order or end-user	Incomplete design at the time tender	Errors and omission during the design process	Design change because of the difficulty of implementation	Poor coordination and communication between the design team	Unclear of the client's requirements	Poor quality practices	Insufficient experience of the design consultants	Misunderstanding of client/end-user requirements	Non-compliance with specifications and standards	Pay the low fee for design preparation	Lack of using modern technology and software
	Code		RF23	RF24	RF25	RF26	RF27	RF28	RF29	RF30		RF31	RF32	RF33	RF34	RF35	RF36	RF37	RF38	RF39	RF40	RF41	RF42	RF43

Continue of Table A1

	%	,				3.8	0%								11	.39%				
	Frequency	/ama-karr	$\Sigma = 93$	2	1	9	1	6	1	$\Sigma = 20$	7	8	1	11	12	2	9	2	9	5
		24										>		>	>		>		>	
	Ī	23				>		>						>	>					
		22				^		>						>	>					
		21												>				>	>	
		20									>									
		19		>							>	>								
	L	18										>		>	>		>			>
	L	17																		
	ļ	16									>									
	-	15										>								
00	3 -	14										>		>	>		>			>
References	-	13		>	>	>			>			>		>						
Refe		12									>			>	>					
	L	=				>		>							>					
	L	10				>		>		s					>					
	ļ	6	ctors							ctor	>	>		>						>
	ļ	∞	d fac					>		ed fa	>		>						>	
	ļ		relate							relat						>	>	>	>	
	-	9	ory 1					>		tion-					>					
	-	5	Supervisory related factors							struc		>		>	>		>			
	-	4	Sup					>		Construction-related factors	>	>		>		>	>		>	>
	-	3													>					
	ļ	7						>							>				>	>
L		_				>	>	>						>						
	Rework Causes			Improper planning for the project activities	Inadequate supervision by design consultant	Lack of supervisory experiences	Lack of motivational and leadership skills	Inadequate supervision	Misunderstanding of schemas and designs		Schedule compression	Changes initiated by client/end-user after work has been undertaken	Inadequate pre-construction planning of the project	changes due to inappropriate/difficult the methods of construction in site	Repair of damage caused by the subcontractor	Changes made at the request by a design consultant for quality improvement	Changes made at the request by the contractor to improve quality	Change due to omissions or non- conformance to the original design	Construction error due to design misunderstanding	Lack of use proper and modern construction technology
	Code			RF44	RF45	RF46	RF47	RF48	RF49		RF50	RF51	RF52	RF53	RF54	RF55	RF56	RF57	RF58	RF59

Continue of Table A1

9	%					7.	02%								1	3.09)%				
F	Frequency	$\Sigma = 60$	9	11	11	5	1	1	1	1	$\Sigma = 37$	11	6	7	6	13	1	1	ε	7	8
	24				>								>		>	>					
	23			`	>							>	>	>	>	>				>	>
	22			>	>							>	>	>	>	>				>	>
	21		>																		
	20		>																		
	19											>	>			>			^		>
	18			^	^							>		>		>					
	17														>	>			>		
	16																				
	15			>																	
sa	14			>	>							>		>		>					
References	13	1									1								>		
Refe	12											>		>		>					
	11			<u> </u>	>	>						>	>		>	>				>	>
	10			`	<u> </u>	>						>	>		>	>				>	>
	6	s	>		<u> </u>					>	ors										>
		actor		<u> </u>		>					l fact	>			>	>	>	>		>	>
	6 7	ted f					>	>			elate									>	
	5 (Site-related factors		>		>					rer-r	>	>		>	>				>	>
	4	Sit	>						>		Laborer-related factors										Í
	3		`	>								>	>	>							
	2		-		_							-	>		>						
	1		>	`	>	>								>		>					
()	Kework Causes		Poor site conditions (e.g., soil problems, water, electricity)	Lack of client funding for the site investigation	Poor management and resource planning in the site	Lack of safety and job security	Bad site practices and site status that is overlooked by the contractor	Lack of support for site management by the contractor	Delay providing the site requirements for the contractor by a client, such as water, electricity	Failure/Inaccurate the site's investigations		Shortage of skilled labours required to complete work tasks	Poor workmanship	Reallocation /turnover of the staff to another site	Insufficient training to develop a skill	Insufficient skills	Lack of incentives and rewards for staff	Failure to comply with safety instructions	Lack of supervision and planning for work tasks	Unclear work instruction	Overload/extra work
-	Code		RF60	RF61	RF62	RF63	RF64	RF65	RF66	RF67		RF68	RF69	RF70	RF71	RF72	RF73	RF74	RF75	RF76	RF77

End of Table A1

	9	6				6.0	7%					6.07	%			
,		rrequency	$\Sigma = 69$	rC	3	11	7	4	2	Σ = 32	7	6	5	11	$\Sigma = 32$	527
		24		>	>	>	>	>			>	>	^	>		
		23					>				>	>	>	>		
		22					>				>	>	>	>		
		21														
		20		>							>	>	^	>		
		19										>		^		
		18				>										
		17				>										
		16														
		15										>		>		
	es	14				>										
	References	13		>										>		
	Refe	12				>										
		Ξ	rs													
		10	facto	_								>				
		6	ated	>	,		>			ors	`	,				
			ıt rel	>	>	>		`	>	l fact	>	<u> </u>		>		ation
			omer			>		>		elatec						ımmı
		5 6	equi							nal re						Total summation
		4	Material and equipment related factors			>	>			External related factors	>		<u> </u>	>		To
		8	erial			_							_			
		7	Mat		>	>	>	>								
		_			•	>	>							>		
	D october 7	Rework Causes		RF78 Lack of materials in a site when needed	Inappropriate delivery timing of the materials and equipment by the supplier	Use poor quality materials	Use defective/unadvanced equipment	Non-conformity to specifications	Poor supervision by the contractor for the acceptance's materials/equipment		Country's economic situation (currency exchange, inflation)	Change of laws and government decisions that initiated many changes, such as (design change)	Impact of social and cultural factors	Natural conditions, such as rain, heat, and cold		
	400	2000 		RF78	RF79	RF80	RF81	RF82	RF83		RF84	RF85	RF86	RF87		

(8) Enshassi et al. (2017); (9) Long et al. (2004); (10) Simpeh (2012); (11) El Hussein (2014); (12) Miri and Khaksefidi (2015); (13) Alwi et al. (2001); (14) Love et al. (2010); (19) Jarkas (2015); (20) Enshassi et al. (2010); (21) Burati et al. (1992); (22) Eze et al. (2018a); (23) Eze et al. (2018b); (24) Mastenbroek (2010). Note: (1) Mahamid (2016); (2) Yap et al. (2017); (3) Ajayi and Oyeyipo (2015); (4) Ye et al. (2014); (5) Raghuram and Nagavinothini (2016); (6) Love and Edwards (2004); (7) Aiyetan (2013);

Table A2. Ranking of the 15 most influence causes of rework in Egypt and their corresponding ranking in other selected countries

3 sein 4)	A technique used to rank				1		τ	deviation	ndard	nd Sta	ік пьэМ					
UAE El Hussein (2014)	Капкед	ı	I	1	I	I	I	I	- 1	I	I	2	I	I	9	κ
	No. of rework factors								stors	318						
and thini	A technique used to rank			-					esn	W						
India Raghuram and Nagavinothini (2016)	Капked	6	I	1	6	ı	ı	I	1	I	9	14	I	I	9	ς,
Ragl Nag	No. of rework factors								actors	3 0₺						
rica h	A technique used to rank						τ	deviation	ndard	istS br	is nsəM					
South Africa Simpeh (2012)	Капked	1	I	1	ı	ı	1	ı	1	1	ı	5	ı	ı	9	8
Sou.	No. of rework factors				•	,		•	stors	3 8£		•	•			
t al.	A technique used to rank						(I.	ndex (RI	rance I	noor	Relative I					
Palestine Ishassi et (2017)	Капкед	4	4	1	ı	ı	1	1	15	1	I	ı	1	ı	17	I
Palestine Enshassi et al. (2017)	No. of rework factors				I.				sctors	J 72	J					
	A technique used to rank							(I.2)	xəpuj	verity	ıəs					
Palestine Mahamid (2016)	Капked	I	ı	1	ı	ı	17	1	1	6	ı	ı	I	ı	11	18
Pa, Ma (2	No. of rework factors			L		1		I.	stors	3 £4	<u>I</u>	I	ı			
15)	A technique used to rank					-	(1.	ndex (RI	I əənsi	mbor	Relative I					
Qatar Jarkas (2015)	Капked	ı	15	1	ı	I	ı	I	1	1	-	ı	ı	24	3	22
Jarka	No. of rework factors				1			ı	stors	3 9£			ı			
	A technique used to rank								esn	W						
Nigeria Aiyetan (2013)	Капked	I	I	ı	47	1	12	rC	1	1	ı	ı	I	1	48	I
A A	No. of rework factors				l				stors	J [/	l.					Į.
_; _	A technique used to rank								esn	W						
Nigeria Eze et al. (2018a)	Капкед	35	ı	1	ı	ı	1	Ţ	1	1	ı	24	I	ı	11	26
NA Eza (2	No. of rework factors				J				stors	J ∠₩						
<i>r</i> _:	A technique used to rank						τ	oitsivəb	ndard	ıst2 br	ть пьэМ					
Malaysia Yap et al. (2017)	Капкед	ı	ı	1	ı	ı	1	ı	ı	ı	6	6	15	ı	12	I
Ma Yaj (2	No. of rework factors			1	<u> </u>			l	stors	381	<u>I</u>				I	ļ
	A technique used to rank						τ	oitsivəb	ndard	ıst2 br	ть пьэМ					
China Ye et al. (2014)	Капked	36	14	ı	1	1	^	ı	1	1	1	ı	30	1	ı	1
C Ye (2	No. of rework factors				<u> </u>				stors	J 6ε	J.	I	I.			
udy	A technique used to rank				(9	I.I.R.19	(T) t	rk Impac	Rewo	јо хәр	portance In	mI lat	οT			
Egypt rent str 2019	Капked	-	2	8	4	r2	9		∞	6	10	11	12	13	14	15
Egypt Current study 2019	No. of rework factors		1	1	1				stors	J 78	1					
	sd	al	ction	EL.	ıt	ıt	ıt	ıt	or and	or and actor	ction	цí	ıt	sory	E.	ırs
	Groups	Eternal	Construction	Design	Client	Client	Client	Client	Contractor and Subcontractor	Contractor and Subcontractor	Construction	Design	Client	Supervisory	Design	Labours
	Factors of rework	Country's economic situation (currency exchange, inflation)	Schedule compression	Design change due to its contradiction with the utilities	Specifications change by the client	Inadequate or weak feasibility study	Change of plan or scope	Weak planning of the project as (construction planning)	Lack of funding and cash	Inefficient selection of the subcontractor	Changes initiated by client/end-user after work has been undertaken	Design change at the client order or end-user	Weak communication/ coordination with end- users	Improper planning for the project activities	Incomplete design at the time tender	Shortage of skilled labours required to complete work tasks
		Cc sitr	Scl	Col	Sp	Inέ fea	Ch	W. prc	Lack of flows	Inc	H H A C	die D	co. Ng	In the	In tin	Sh Sp So